Splinters July 2018



## **Splinters**

The Newsletter of Christchurch Woodturners Association Inc





Meet Richie McPenguin, an antarctic helicopter pilot who rescues baby penguins from antarctic skuas. Richie is the result of a bit of cross collaboration between the Critter Workshop and the Special Needs Library Workshop.

Page 2 Upcoming Events

Page 7
Critter Workshop

Page 8
Special Needs Library

www.woodturners.nz July 2018

#### **Upcoming Events**

Woodturning at Auburn Reserve Workshop.

**Every Thursday 1pm to 4pm and 7pm to 9pm** 

\$5 for either or both sessions

There is some wood at the workshop but bring your own if you can

There are tool sets available

21st July Sorby Demonstration at Ashburton Woodworkers Rooms

Plains Village Moronan Rd Tinwald Ashburton

Saterday 1pm for 4pm

Chris Pouncy will be demonstrating Sorby Tools. This is sponsored by Carbatec

22<sup>th</sup> July Sorby Demonstration at the North Canterbury Woodcraft Workshop

Northbrook Studios, 183 Northbrook Rd, Waimakariri, Rangiora

Sunday 1pm for 4pm

Chris Pouncy will be demonstrating Sorby Tools. This is sponsored by Carbatec

25<sup>th</sup> July Club Meeting The HARVARD Community Lounge Corsair Drive Wigram

Wednesday at 7:00pm

AGM...

28th July "Make your own RPM display for your lath" workshop

Saturday 10am to 2pm Full details were in the May Splinters, \$50 parts \$5 for workshop costs.

So far we only have four people booked for this workshop. If you would like to come along email Joe today so that we can make sure there is enough parts for everyone

**16<sup>th</sup> Aug** Hands **ON** at the Workshop Thursday at 7:00pm

This should be a chance to play with some of Les's small hollowing tools

22<sup>nd</sup> Aug Club Meeting The HARVARD Community Lounge Corsair Drive Wigram

Wednesday at 7:00pm

Noel will be having a look at Vacuum Chucks and the pros and cons of vacuum cleaners verses vacuum pumps

**25<sup>th</sup> Aug** Workshop to be announced ~ could be "Games and Puzzles"

**20<sup>th</sup> Sept** Hands **ON** at the Workshop Thursday at 7:00pm

We will be having a good play with Vacuum Chucks

4<sup>th</sup> to 7<sup>th</sup> SAWG Symposium Auckland

October See Page 9

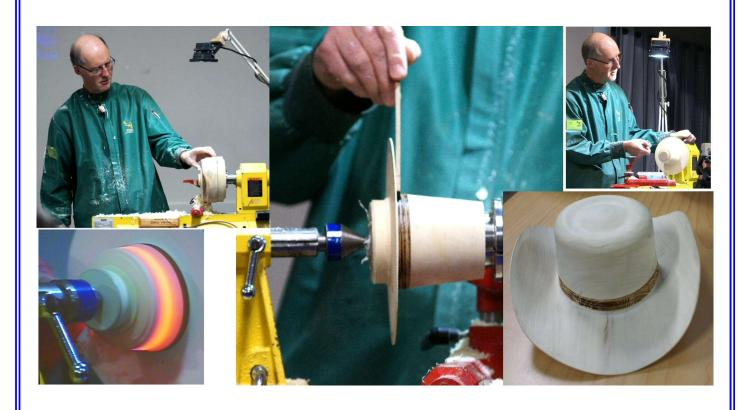
#### **Peter Clemett turning Hats ~ June Demonstration**

Peter said that you can find videos on You-tube on turning hats and showed us two hats he had made. Peter had a Holly blank set up and showed us how to save a doughnut of wood instead of turning it all away. This involved taking a parting cut into the face and then another parting cut on the circumference to intersect this cut, thus producing an offcut doughnut shaped, thus leaving a rough hat shape. The hat was then shaped, leaving a 50mm spigot on the end for future use. The rim was also turned down both sides about half of the diameter of the rim to about 1.5 mm thickness. The base of the hat was turned slightly bigger to be a hat band.

The hat was then set up in a chuck, being held by the spigot on the top of the hat and centered using the small face plate to ensure that the rim was spinning true. A light was set up to shine through the rim and the remainder of the rim was turned down both sides to approx 1.5 mm thick using the light as a thickness guide. At this stage, a piece if dark wood, shaped to a thin wedge was rubber against the head band area to darken the band area.

The tail stock was removed and the hat was hollowed out, again using the light shining through the wood as a thickness guide and checking with a caliper type guide The hat was removed and a special set up was mounted on the chuck, basically a jam chuck piece of wood with about a 30 mm hole which held a small l.e.d. torch. With the hat fitted onto the jam chuck and centered with the tail stock, the end or top of the hat can be turned down, using the light in the jam chuck as a guide. Peter finished this off, producing a neat little hat.

Peter showed us a wooden jig that he had made that held the hat and allowed for a series of rubber bands to be spread over the rim to shape the rim up or down as required, best down when the wood is really wet. A well prepared and executed demo by Peter Rick (scribe)





1st John Scott



2nd= Keith Hake




2nd= Alan Prentice



3rd= Rick Bolch

**3rd= Peter Clemett** 


**June Competition Table** 



#### Serviette Holders at "Hands On" 21st June

We collected some serviette sized rocks from the "Waimak" river bed, cleaned them up and drilled a 3mm hole in the top of the rocks ~ 6mm deep. We did this at low speed on the drill press using a masonry bit and squatting water on the bit to keep it cool and remove the stone particles. We purchased a multi-strand wire rope with a plastic sheath. It was just on the 3mm diameter. We got this from Bunnings @ \$20 for 10 metres. We used CA super glue to attach the stones to the sheath on the wire robe. A 54mm forstner bit was used to make a chuck hole in the square timber supplied. The underside was turned first to create the legs then the top was turned as for a square platter. There were some stones left over so we created some kits for members to take away at the June Club Meeting










#### **Critter Workshop**

On the 23<sup>rd</sup> of June we held a workshop focused on the turning of "Critters". Peter Clemett led this workshop and produced plans for penguins and kiwis, flying birds and a pencil holder hedgehog. These plans are available on our Web Site and on our Facebook Group. We hope to have a variety of workshops on the fourth Saturday of every month (except December). If there is a topic you would like covered can you discuss this with one of our committee members or email Noel or Joe directly.



#### **Special Needs Library**

Ten of us got together on Saturday 30<sup>th</sup> June and started work on some items for the Special Needs Library. We worked on three different size push along ducks with floppy feet, a train with different coloured circles, rectangles, triangles and squares on it's carriages and a helicopter complete with a penguin pilot sitting in the cockpit and an impressive rotor turned on 5 different axis. We still have some painting and construction left on the ducks, some painting and lots of construction on the train and the helicopter is virtually finished. A couple of members also bought along quoit games (sometimes spelled koits, kwoits or kwaits) so we also have four wooden quoit poles (sometimes called a hob, mott or pin) with rope quoits for the library. We will have the items on display at the next club night (Wed 25<sup>th</sup> July) and will give them to the Library after that.



www.woodturners.nz July 2018





Stephen Hughes Melbourne, Aus



Neil Joynt Tokoroa, NZ turnedinwoodcraft.com



### WOODTURNING NEW ZEALAND INTERNATIONAL SYMPOSIUM

4 to 7 October 2018 at Wesley College, Paerata, Auckland

Dixie Biggs, Florida, USA dixiebiggs.com





Richard Raffan Canberra, Aus richardraffan.com/



Sally Burnett, Newcastle under Lyme, Staffordshire, UK sallyburnett.co.uk/



Eli Avisera, Israel turninggallery.org /eli-avisera.html



Chris Ramsey Kentucky, USA

Derek Weidman Pennsylvania, USA derekweidman.com/



Philippe Cristophini Marquesas Islands, French Polynesia



Ken Rays Queensland, Aus



Keith Tompkins New York, USA keithptompkins.com/



Neil Turner Perth, Aus neilturnerartisan.com.au/

There will be trade stalls selling all the woodturning tools you need, an instant gallery, competitions, raffles, evening entertainment, and endless tea and coffee.

More information: South Auckland Woodturners Guild website www.sawg.org.nz/symposium or contact Dick Veitch, 09 298 5775, 021 171 7289 or email events@sawg.org.nz

# W.R. Owen Woodturning Supplies Ltd owenturningsupplies@xtra.co.nz



Crown Tools
Rolly Munro Hollowers
Woodcut Tools
U Beaut Oils and Polishers

Woodfast Lathes
Sand Papers and Sanding Equipment

Clock and Weather Instruments Inserts and Parts

**Pot Pourri Lids** 

**NOVA Lathes** 

Pyrography Machines, Pens and Tips Ceramic inserts for Cheese boards





Robert Sorby Tools and Sharpening System Teknatool Products Pen Kits and Pen Blanks Power Carving Tools Cheese knives and Icecream scoops Wide range of Project parts



49 Severn Street, Oamaru 9400 Phone 03-434-6261

#### **Presidents Report to the AGM**

Last year, we went mob handed to the Waitaki Spin Around at Oamaru and won again the trophy for most club members. Christmas time saw us having to abandon Cobham school facilities and shift operations to the Auburn reserve hall for the courses, thanks to the Council letting us use the hall on a temporary basis until they make up their minds. Many thanks to Noel, being the driving force in getting the hall up and running for the learning courses. Our recent "Pen " day at the hall certainly proved the worth of having our own facilities.

The recent 'Fun day ' down at Oamaru was a mixed bag, managing two teams, we did win the Tina Turner trophy, but our show table was a bit of a disaster although Noel won the prize for best piece on display. I helped with the judging, but then had to dash off and do some team turning.. Adriaan Slooten from Timaru came up a did a demonstration for us on Serviette holders for our May meeting. Our 'Critters day ' at the workshop organised and well prepared by Peter Clemett was attended by ten members, with Peter doing several demos of birds and hedgehog. The use of the Auburn hall as a workshop and the Harvard Lounge for meetings seems to work alright at present. Our membership seems to reasonably stable and our monthly meetings seem to churn along, and I would like to see more members doing demonstrations of some sort for us. We also had the sudden and sad loss of Ceila Irvine, an extremely hard member of the committee for many years, Ceila and Bruce's work in the background kept the club moving for many years. Many thanks to all of the committee for their hard work behind the scenes over the year, and of course thanks to our members who come along to the meeting and events. Due to work commitments, our vice president, Evan, will not be taking over from me, so I will stand again as President unless someone more worthy steps forward as I will be away for the A.G.M. Bearing in mind that I totally forgot that I had an Inter Club trophy sitting on the top shelf!! Rick Bolch

#### 2017/18 Contact Details

Patron: Soren Berger, 25 Rodney St, New Brighton; 388 1004. Life Member: Bruce Irvine, 401 Withells Rd, Avonhead; 358 8482

Committee:

President: Rick Bolch: 28 Waiau St, Hoon Hay; 980 5156.

Treasurer: Bill Parsons: 76 Fendalton Rd, Fendalton; 351 5647.

Secretary: Ray Morgan: 154b Brookside Rd, Rolleston; 366 9795.

Newsletter: Joe Hayes: 130 Petrie St, Richmond; 385 3910.

Web Master: Ray Hall: 10 Halsey Street, South New Brighton.

David Caddie: 23 Butts Valley Road, Heathcote. phone 384 3984.11

Peter Clemett: 36a Fenhall St, Russley; 342 5242.

Evan Gow: 18 Creese Place, Redwood Christchurch. 021 0338065

Noel Graham: 63 Oakley Cres, Hornby; 349 8976.

Murray Hemmingsen: 75 Woodbury St, Russley, 342 5486.

Rex Marshall: 396 Greers Rd, Bishopdale; 352 9297. Arnold Memelink: 65 Francis Ave Mairehau: 385 3733.